

# Urotonic\*

# Safe and Smart



Large loop for opening or hanging.

Adhesive area on back for hanging up the package.

Sterile water. A press on the water pocket makes the water run down and activate the catheter's surface layer.

Insertion guide. A firm grip without needing to touch the catheter with your fingers.

Hydrophilic catheter with Urotonic™ Surface Technology for minimal friction during insertion and withdrawal.



Foldable and discreet.

Smooth catheter eyes.

#### Intended use

The LoFric® Primo™ single use urinary catheter is intended for intermittent urinary catheterisation.

#### Sterilisation and shelf life

All catheters are sterilised by irradiation. Information about the recommended best before date is printed on the package.

### **Package**

30 catheters per carton and 4 cartons per shipping box.

#### **Material composition**

Hydrophilic surface coating: Polyvinyl pyrrolidone (PVP) and sodium chloride (NaCl).

Catheter: Medical grade polyvinyl chloride, PVC.

Water pocket: Laminate foil of polyethylene terephthalate (PET), polyethylene (PE) and aluminium, sterile water.

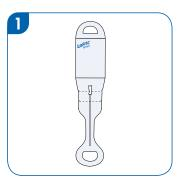
Item package: Polyethylene (PE).

#### **Product Range**

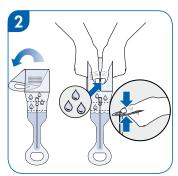
Product Range				
	Reference	Туре	Length	Size
	960 08 00	LoFric® Primo™ Male	40 cm	CH 08
	960 10 00	LoFric® Primo™ Male	40 cm	CH 10
	960 12 00	LoFric® Primo™ Male	40 cm	CH 12
	960 14 00	LoFric® Primo™ Male	40 cm	CH 14
	960 16 00	LoFric® Primo™ Male	40 cm	CH 16
	960 18 00	LoFric® Primo™ Male	40 cm	CH 18
	962 06 00	LoFric® Primo™ Paediatric	20 cm	CH 06
	962 08 00	LoFric® Primo™ Paediatric	20 cm	CH 08
	962 10 00	LoFric® Primo™ Paediatric	20 cm	CH 10
	964 08 00	LoFric® Primo™ Female	20 cm	CH 08
	964 10 00	LoFric® Primo™ Female	20 cm	CH 10
	964 12 00	LoFric® Primo™ Female	20 cm	CH 12
	964 14 00	LoFric® Primo™ Female	20 cm	CH 14
	964 16 00	LoFric® Primo™ Female	20 cm	CH 16
	964 18 00	LoFric® Primo™ Female	20 cm	CH 18
	968 08 00	LoFric® Primo™ Female	15 cm	CH 08
	968 10 00	LoFric® Primo™ Female	15 cm	CH 10
	968 12 00	LoFric® Primo™ Female	15 cm	CH 12
	968 14 00	LoFric® Primo™ Female	15 cm	CH 14
	966 10 00	LoFric® Primo™ Tiemann	40 cm	CH 10
	966 12 00	LoFric® Primo™ Tiemann	40 cm	CH 12
	966 14 00	LoFric® Primo™ Tiemann	40 cm	CH 14
	966 16 00	LoFric® Primo™ Tiemann	40 cm	CH 16
	966 18 00	LoFric® Primo™ Tiemann	40 cm	CH 18

## **Instructions**

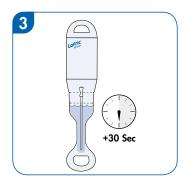
#### Opening 1 (Sterile opening)



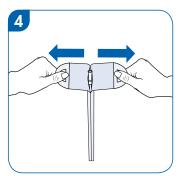
**1.** Unfold the package. Hold the product upright.



2. Fold the water pocket. Squeeze the water pocket and let the water run down to the catheter.



3. Hang LoFric Primo using the upper loops or the adhesive area. Let it soak for 30 seconds while you prepare for insertion.

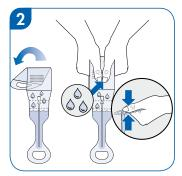


4. Peel open packaging. Grip the package at the loops above the water pocket with both hands. Peel until the connector is exposed. Catheterise.

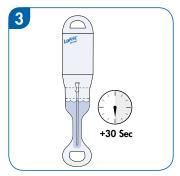
#### Opening 2 (Using the insertion guide)



**1.** Unfold the package. Hold the product upright.



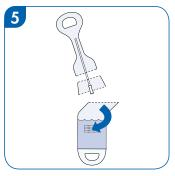
**2.** Fold the water pocket. Squeeze the water pocket and let the water run down to the catheter.



3. Hang LoFric Primo using the upper loops or the adhesive area. Let it soak for 30 seconds while you prepare for insertion.

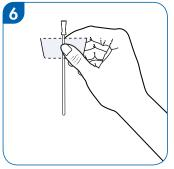


**4.** Turn the package upside down so the water flows back into the pocket.



**5.** Remove the water pocket by tearing at indentation "A".

Hint! Tear half-way first, turn the package and tear the other half. Tear at indentation "B", in the same manner as for indentation "A".



**6.** Use the remaining packaging part as a handling guide. This part will give you a firm and hygienic grip, allowing you to insert the catheter without touching it.

